





## Kest Mixer, RM ATEX

For outstanding mixing performance in critical pharma and biotechnology applications.

DS-000008 REV A

#### **Kest Mixer, RM ATEX**

The Kest Mixer is a magnetic coupled mixer. With its aseptic design and excellent mixing performance it has become a popular choice for critical pharma and biotech applications.

The Kest Mixer RM range is designed to incorporate more energy into the tank (eg. for dispersions) and covers mixing volumes up to 8 000 litres. The Kest Mixer is designed for CIP/SIP applications.

Easy operator handling of the drive unit is secured by our patented Kest-Lock Connection. With our revolution counter you will be able to have control over your process.

The Kest Mixer RM range can be customized to perfectly fit your needs. We can manufacture the parts that have media contact in specific materials, please contact your reseller for a quote.

#### Kest Mixer range for various mixing applications

Kest has developed several product lines for various mixing applications and clean room needs. The KM product line was developed for a large volume range and the KMS prod-

uct line was developed for LAF applications. See separate data sheets on the other product lines in the Kest Mixer family or contact your reseller for more information.

# Kest Mixer RM ATEX, general information



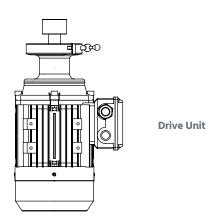
**Mixing Head** 



Male Post



**Tank Plate** 



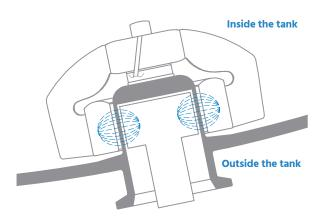
The Kest Mixer is a magnetically coupled mixer containing 4 modules, Mixing head, Male Post, Tank plate and Drive Unit.

To secure the integrity of the tank, the tank plate is welded into the tank, the mixing head and drive unit couple through magnetic forces.

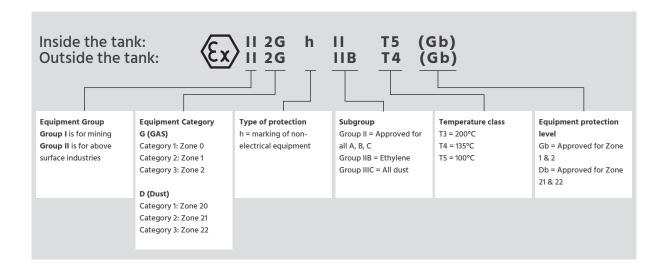
Select the appropriate model, download the Kest Mixer selection guide as a support. For complex mixing applications contact your reseller for consultation.

Decide upon optional drive unit features like Revolution counter to controll the speed of the mixer. You will find the order information, Ref. No., for each part in the end of this data sheet.

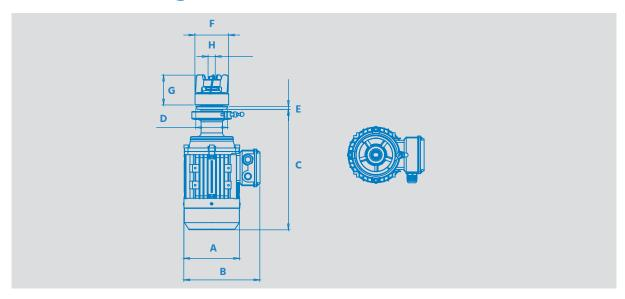
If you don't like data sheets - we are happy to support you! Contact Kest or any of our local partners, you will find the contract information at www.kest.se/distributors



The Drive Unit connects to the Mixing head magnetically from the outside through the stainless steel of the tank plate.



## RM ATEX, general information



MODEL TYPE.	A mm	B mm	C mm	D mm	E mm	F mm	G mm	H mm
RM-01	154	192	277	55	6	66	55	12
RM-03	154	212	337	89	8	94	85	20
RM-06	220	280	440	159	8	145	130	30

MECHANICAL SPECIFICATIONS						
	Mixer head	Male bearing	Tank plate			
Material grade	EN 1.4435/ASTM 316L, Silicone carbide (SiC)	Zirconium Oxide (ZrO2)	EN 1.4435/ASTM 316L			
Material requirement	EN 10 272/10028-7, A479/A240 or SA479 SA240					
Documentation	Heat Certificate 3.1 acc. to EN 10 204	Heat Certificate 3.1 acc. to EN 10 204				
Surface finish	Ra≤0.5 µm on surfaces in product contact, Mixing head electro polished					
Design Temperature	[0°C to +150°C] [+32°F to +302°F]					
Operating temperature	[0°C to +135°C] [+32°F to +275°F]					
Design Pressure	[-1 bar(g) to + 7 bar(g)] [-14.5 psi to +101.5 psi]					
Marking	Head and Bearing is marked with ID No. Tank plate is marked with material grade and heat number					
Packing	Each item is sealed in vacuum plastic bag, labelled with article code and packed in a box					
Male bearing sealing	EPDM or Silicone, approved acc. FDA regulation CFR 177.2600, USP Class VI					
Quality Assurance	Each product is controlled and tested acc. to Kest Technology quality assurance system					

#### RM ATEX, Drive unit specifications

MODEL	MOTOR POWER 50/60Hz [kW]	FREQUENCY [Hz]	CURRENT 230/400V [A] *400/690V [A]	SPEED RANGE [RPM]
RM-01	0.18/0.22	50/60	1.13 / 0.65	500-1370
RM-03	0.75/0.90	50/60	3.6 / 2.1	500-1410
RM-06	4.0/-	50	*9.1 / 5.3	500-1440

DRIVE UNIT SPECIFICATIONS			
Motor	4-pole AC motor, one thermistor as standard		
Design Temperature	[0°C to +40°C] [+32°F to +104°F]		
Protection class	IP 55		
Painting	Motor painted - RAL 7015		
Marking	Each item is marked with article code		
Packing	Each item is sealed in plastic bag, labelled with article code and packed in a box		
Quality Assurance	Each product is controlled and tested acc. to Kest Technology quality assurance system		

### **Kest Mixer RM ATEX, weights**

MODEL	MIXING HEAD kg [lb]	MALE POST kg [lb]	TANK PLATE kg [lb]	DRIVE UNIT** kg [lb]	TOTAL** kg [lb]
RM-01	<b>0.5</b> [1.1]	<b>0.02</b> [0.04]	<b>0.3</b> [0.7]	<b>5.4</b> [11.9]	<b>6.2</b> [13.7]
RM-03	<b>1.5</b> [3.3]	<b>0.09</b> [0.2]	<b>0.8</b> [1.8]	<b>11</b> [24.3]	<b>13.4</b> [29.6]
RM-06	<b>3.9</b> [8.6]	<b>0.4</b> [0.9]	<b>2.5</b> [5.5]	<b>36</b> [79.4]	<b>42.8</b> [94.4]

<sup>\*\*</sup>Weights based on standard unit, small variations might occur depending on options selected

# RM ATEX, Revolution Counter (optional)

The Kest Mixer RM Revolution Counter is a sensor system that enables secure verification of the actual rotation of the shaft.

The unit consists of a Namur sensor, that is located on the Drive Unit flange.

The output signal from the sensor is 1 pulse/rotation.

For visual indication, a LED on the sensor housing is indicating when the sensor gets a pulse.

MECHANICAL SPECIFICATIONS					
	Sensor Housing	Sensing face	Cable		
Material grade	1.4305 / AISI303	PBT	5 meter, open ends		
Design Temperature	[-25°C to +100°C] [-13°F t	[-25°C to +100°C] [-13°F to +212°F] [0°C to +40°			
Marking	Each item is marked with	article code			
Packing	Each item is sealed in va	cuum plastic bag and packe	ed in a box		
Quality Assurance	Each product is controlle	d and tested acc. to Kest T	echnology quality assurance system		
Electrical Specifications					
Туре	NAMUR, NC				
Voltage	5-25 V DC				
Rated Current	200 mA				
Protection class	IP 67 (contacts)				
Connection type sensor unit	Output: 4-pole male con	nection M12x1			
Socket wiring identification	1 0 0 3	1: Power supply 5-25 2: Pulse signal 5-25 V 3: - 4: -	• •		
Pulses	1 pulse / rotation				

#### **Kest-Mixer RM ATEX, Ref.No list**

MODEL	MIXING HEAD	MALE BEARING	TANK PLATE
RM-01	102449	100562	100625
RM-03	102450	100415	100396
RM-06	102451	101817	100537

#### **Kest-Mixer RM, drive unit - Ref.No list**

MODEL	STANDARD UNIT	STANDARD UNIT WITH REVOLUTION COUNTER
RM-01	102482	102483
RM-03	102486	102487
RM-06	102490	102491

#### **Kest-Mixer RM, options - Ref.No list**

DESCRIPTION	ATTRACTOR*	MULTI TOOL*	MALE POST TIGHTENING TOOL*	WELDING TOOL
RM-01	101620	101838	100704	100923
RM-03	100571	101839	102423	100802
RM-06	-	-	102424	100800

<sup>\*</sup> See separate data-sheet

